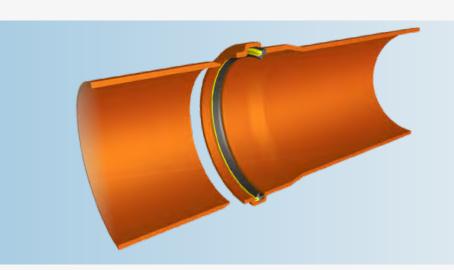


# Trelleborg 589 Din-Lock

Locked-in seal for DIN-grooved plastic pipes and fittings for wastewater and cable protection



### **KEY FEATURES AND BENEFITS**

- Cannot be displaced during transport & installation
- Fully fills the groove to prevent dirt intrusion before joint assembly
- **TPE-V for increased oil resistance**

### **SEAL DESIGN & FUNCTION**

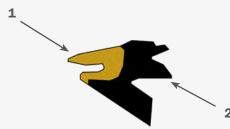
Trelleborg 589 Din-Lock is a combined lip and compression seal. Installed inside the socket after it has been formed, the retaining element effectively locks the seal into the groove.

Making the seal an integral part of the pipe brings many advantages: rings can no longer get lost during stocking and transportation, and the low jointing force ensures that the seal stays in place when pipes are jointed.

The unique design comprises of two elements:

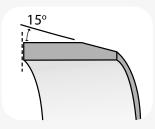
- 1. A plastic retaining element that holds the seal securely in position
- 2. A rubber sealing element that ensures a watertight seal once the pipes are jointed

Together, they absorb any permissible variations in the groove.



17.0

### **JOINT ASSEMBLY**



Inspect the spigot, socket and seal for damage and remove any dirt or dust prior to assembly. Chamfer the spigot end and remove all burrs.

PIPE SIZE	A (mm)	B (mm)
4	8.6	11.4
6	8.6	11.4

**SIZE CHART** 



Apply lubricant to the spigot end and immediately bring it into contact with the socket.

PIPE SIZE	A (inches)	B (inches)
4	0.338	0.449
6	0.338	0.449
8	0.449	0.667

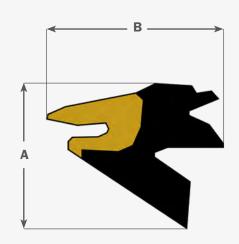
11.4



Align spigot and socket, and slide the spigot into the pipe, past the seal.



When two pipes are pushed together the rubber sealing element is designed to deform creating a sealing pressure acting on both spigot and socket.



### APPROVALS STANDARDS

■ CE-marking	■ ASTM F-477
■ CSA	■ NOM-001-CONAGUA
	■ NMX T-021
	■ ISO 23711

### **MATERIAL**

- Thermoplastic elastomer (TPE)
- Hardness 60±5 IRHD

## Trelleborg proven quality:









