


Trelleborg 171 Pre-Lube Load Distributor Seal

Pre-lubricated seal with load distribution for concrete manholes




KEY FEATURES & BENEFITS

- Easy to center during jointing
- Load distribution element prevents concrete to concrete contact
- Facilitates minimal jointing force

SEAL DESIGN AND FUNCTION

The Trelleborg 171 has been designed to provide optimized contact and sealing pressure. This ensures superb joint security.

The pre-lubricated seal ensures jointing force is minimized at all combinations of joint tolerance.



DIMENSIONS TABLE

DN	DSP	DS0	T1	T2	TM	TS	S	Н
800	890±2	913±1	65	70	39	26	120	8
1000	1090±2	1113±1	65	70	39	26	120	8
1200	1300±3	1327±1	75	80	43	32	135	9
1500	1620±3.5	1652±1.5	85	90	49	36	150	11

Pre-lubrication also eliminates the dangerous practice of applying lubricant to the socket of suspended manhole units. This enables a safe working environment.

JOINT ASSEMBLY



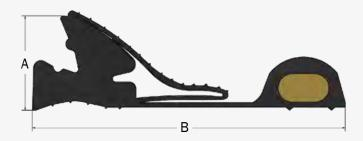
Stretch the seal onto the spigot and position against the shoulder.

SIZE CHART

A (mm)	B (mm)	Joint gap (mm)
21.0	72.7	11.5±1.5
24.4	78.0	13.5±2.0
29.1	87.6	16±2.5



Equalize the stress in the seal by lifting and releasing at a few points. The seal must sit evenly against the spigot shoulder all around the manhole. Lubrication of the socket or spigot is not required.



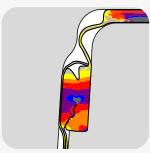


Centre the joint and assemble. The final position of the seal in the manhole joint is shown. If re-joinir is required, ensure the sliding skin is drawn bac to the position as shown the first picture.

STANDARDS

ng	APPROVALS			
	CE-marking			
ck n in	■ BSI "Kitemark"			
1 1111	■ Renor			

- EN 681-1 ■ FBS QR 4060
- ISO 9001



When the manhole sections are assembled, the rubber sealing element is designed to deform. This creates pressure on both spigot and socket, ensuring a watertight seal.

MATERIAL

- EPDM
- Hardness 40±5 IRHD
- Protected against ozone

Trelleborg proven quality:













