



#### Your land deserves the lightest touch



Farming accounts for a significant proportion of the  $CO_2$  emissions in food production, therefore tire manufacturers play a crucial role in reducing the environmental footprint.

The TM1060, part of the Blue Tire technology range, includes a set of patents, solutions and procedures all geared toward conserving natural resources that help protect our planet and your terrain.

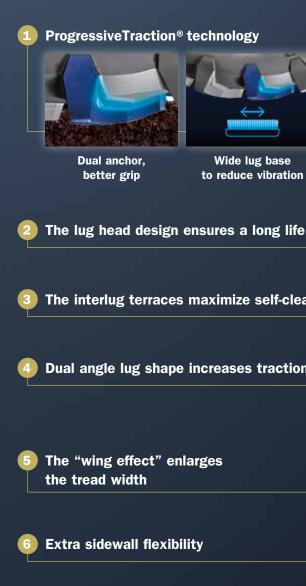
Its tread was designed to bring value to farmers while reducing the environmental impact. The TM1060 helps professionals to produce more in a sustainable way.



PREMIUM TRACTION SUPERIOR FLOTATION REDUCED FUEL CONSUMPTION REDUCED ENVIRONMENTAL IMPACT

# TM1060 Unique product features

The TM1060 tread design merges the best qualities of Trelleborg's agricultural radial products. Its "wing effect" maximizes the tread width, ensuring an extra wide footprint and the ProgressiveTraction® technology boosts the traction capability.






Extra lug to increase self cleaning

The lug head design ensures a long life

The interlug terraces maximize self-cleaning

Dual angle lug shape increases traction and comfort





# **Unrivalled efficiency**

The TM1060 is the complete multipurpose tire able to satisfy the different needs of agricultural operations. It is the perfect solution for those applications requiring low compaction and a wide footprint, like seeding and soil preparation, as well as for applications where high torque transfer is necessary, such as ploughing and tillage. Last, but not least, it guarantees low fuel consumption and emissions on the road.



# High loads, less pressure


The TM1060 benefits from VF construction designed to increase efficiency both in the field and on the road.



Compared to same size without VF technology

## The widest footprint

The larger footprint area of the TM1060 minimizes soil compaction, boosting global efficiency and productivity of farming operations. The picture below shows the even pressure distribution of Trelleborg VF 710/60R42 tire, compared to a premium brand competitor.



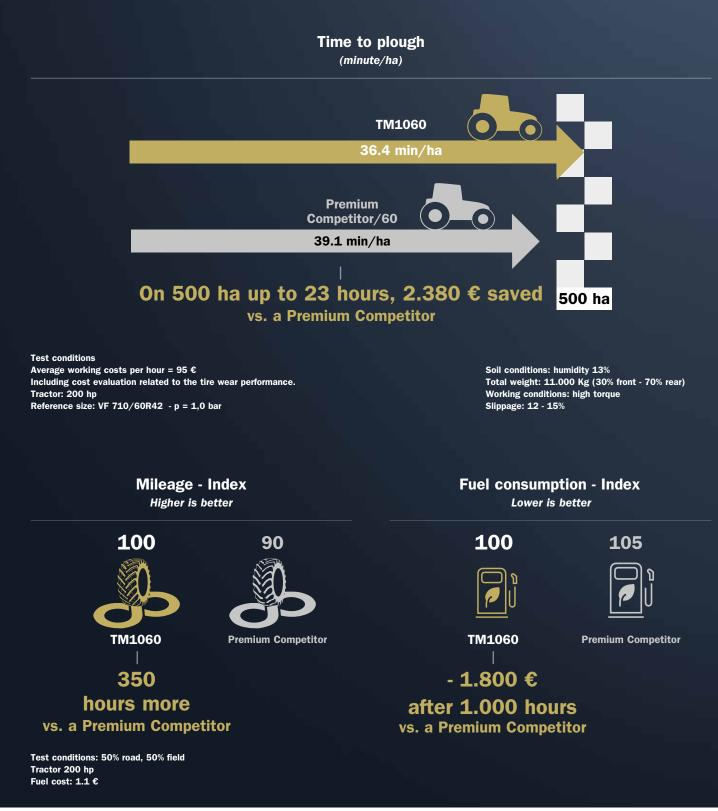
# Low soil compaction

FEM\* Analysis shows that the degree of compaction gets rapidly worse and much deeper with a narrow tire. Recent research proves that at a 10 cm depth the soil compaction is double with the narrow solution and becomes triple at 30 cm depth. The wide TM1060 tire provides very low soil compaction, boosting the yield from your crops.



#### Extra sustainability for extra savings

In field operations the TM1060 tire reduces working time per hectare. This results in lower emissions and significant overall savings, including costs for fuel, maintenance, and manpower. On the road, the extra flexibility of the tire sidewall, and the unique tread design prevent energy dissipation, reducing fuel consumption, and improving the lifetime of the tire. Overall, the specific performance of the TM1060 reduces the total cost of ownership of your tires.



#### TM1060

Size	Tread Pattern	Nominal Load Kg	SW mm	OD mm	SLR mm	RC mm	SRI	Rim	Standard Rim Option (NRO) **	Туре
VF 480/60R28 145D (Design data)	TM1060	2900	475	1295	560	3850	625	DW16L	W16L	Tubeless
VF 520/60R28 149D	TM1060	3250	520	1340	575	3985	650	DW18L	W18L - W16L - DW16L	Tubeless
VF 600/60R28 157D	TM1060	4125	600	1420	605	4205	675	DW20B	DW18L - DW21B	Tubeless
VF 600/60R30 158D	TM1060	4250	595	1490	625	4420	700	DW20B	DW18L - DW21B	Tubeless
VF 600/60R38 168D (165E)	TM1060	5600	605	1683	746	5050	800	DW20B	DW18L	Tubeless
VF 650/60R38 166D	TM1060	5300	655	1735	755	5190	825	DW23B	MW23B - DW20B	Tubeless
VF 650/60R38 173D (170E)	TM1060	6500	663	1744	755	5200	825	DW23B	MW23B - DW20B	Tubeless
VF 710/60R38 171D	TM1060	6150	715	1820	785	5420	875	DW25B	MW25B - DW23B	Tubeless
VF 710/60R42 173D (170E)	TM1060	6500	715	1930	835	5735	925	DW25B	MW25B - DW23B	Tubeless
VF 750/70R44 183D	TM1060	8750	770	2186	945	6465	1025	DW25B		Tubeless

\*\* NRO = Narrow Rim Option

#### **Corresponding standard size**

SRI	VF SIZE	80-85 SERIES	75 SERIES	70 SERIES	65 SERIES	60 SERIES	50 SERIES
		380/85R28	420/75R28	420/70R28	480/65R28		
650	VF 520/60R28			480/70R26	540/65R26		
075		380/85R30	480/75R28	420/70R30	540/65R28		
675	VF 600/60R28	420/85R28		480/70R28			
700		420/85R30	480/75R30	480/70R30	540/65R30		
700	VF 600/60R30		540/75R28		600/65R28		
800	VF 600/60R38	420/85R38		480/70R38	540/65R38		
800	VF 000/ 00K38						
005		460/85R38	520/75R38	520/70R38	650/65R34	710/60R34	
825	VF 650/60R38			710/70R34	600/65R38		
075	NE 740 (00000	520/85R38	580/75R38	580/70R38	650/65R38		
875	VF 710/60R38			620/70R38	710/65R38		
		520/85R42	650/75R38	710/70R38	650/65R42	750/60R42	900/50R42
925	VF 710/60R42	480/80R46		580/70R42	750/65R38	850/60R38	
				620/70R42			
1025		710/85R38	710/75R42	710/70R46	710/65R46	900/60R42	
	VF 750/70R44	650/85R42					
		680/80R42					

For corresponding standard size, kindly contact Trelleborg expert in your area.

SRI = Speed Radius Index - value to be used for the calculation of the theoretical tractor speed during European Union homologation and for the interchangebility of different Tire sizes.









**Discover our website** 





Yokohama TWS S.p.A. Via Nazionale Tiburtina, 143 - 00019 Villa Adriana - Tivoli (RM), Italy Phone: +39 0774 3841 – info.tws@yokohama-tws.com www.trelleborg-tires.com